

Navgan Shikshan Sanstha Rajuri's(N)

MRS.KESHARBAI SONAJIRAO KSHIRSAGAR ALIAS KAKU

Arts, Science And Commerce College, Beed.

NAAC reaccredited with 'A' grade (3.18 CGPA as per new RAF) & ISO 9001-2015 certified



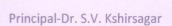


Criterion VII: Institutional Values and social Responsibilities

7.1.2 (1) - Facilities for the alternate energy sources and energy

NavganShikshanSanstha Rajuri (N)

Mrs.KesharbaiSonajirao Kshirsagar Alias Kaku Arts, Science & Commerce College, Beed-431122









NAAC reaccredited -A Grade

ISO- 21001:2018 Green audit

[3.18 CGPA as per New RAF]

Website-kskcollegebeed.comE-mail-kskbeed123@rediffmail.comPh.(02442)222641 Fax-02442)230197

The institution has many facilities for the alternate energy sources and energy conservation measures.

- Regularly annual energy audit by the external certified agency is done
- College has a full fledged plan to save electrical energy.
- Electric Maintanance committee is constituted to look after the the maintanance and minimum use of electricity.
- Solar energy panel of 20KW capacity is installed on roof top of the college. Purchase value is around 20 lakhs.
- Save energy boards have been displayed all over the college campus perticularly where there are switch on/off boards.
- Separate main switch off board is installed for every individual section of the college like hostel, library, administration block and various departments.

Internal Quality Assurance Cell Mrs. K.S.K. College, Beed, (M.S.)

Beed 431122

Principal
N.S.S.R.(N.) Mrs.Kesharbai
Sonajirao Kshirsagar Alias Kaku
Arts, Science and Commerce
College, Beed.

O 50001:2018 Energy Management Systen

ISO 50001:2018 Certificate Of Registration

Geotek Global Certification Pvt. Ltd.

hereby certify that the organization

Navgan Shikshan Sanstha, Rajuri (N.)

Mrs. Kesharbai Sonajirao Kshirsagar Alias Kaku Arts, Science & Commerce College, Beed

Address : Beed 431122, Maharashtra, India

has implemented and maintains an Energy Management System for

Scope:

To Evolve and Impart Comprehensive Higher Education to the Students of Under Graduation, Post-Graduation, Diploma Courses, Certificate Courses & Doctoral Degrees in Arts, Commerce & Science.

An audit was performed and proof has been furnished that the management system fulfils the requirements of international standard detailed below ...

Standard : ISO 50001:2018
Certificate No. : 21.GGCS.IN.500135
Certification Date : 31* January 2022
Cert. Expiry Date : 30th January 2025

Geotek Global Certification Pvt. Ltd.



Reg. No. IN/EnMS10/0523

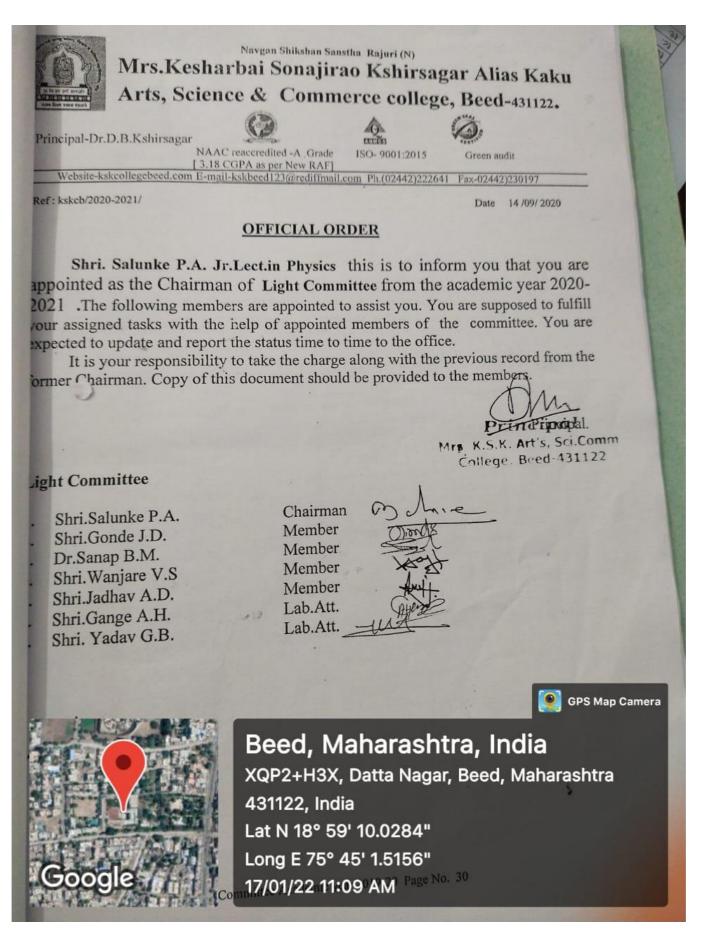
Chief Execution Of

Chief Executive Officer
Georei Global Certification Pvt. Ltd.
102. Raj Legacy. Near Bramband Phase 5, Off. CB Road,
Thane (West). Pin 400607, Maharashtra, India.

Geotek Global Certification Pvt. Ltd. is accredited by International Management Accreditation Board (Singapore) 51, Goldhill Plaza, #07-10/11, Singapore 308900

The continual validity of the certificate is conditional to compliance with the terms and the conditions of Geotek Global Certification Pvt. Ltd. - Certification Scheme Regulation, Validity of the certificate may be verified on following websites: www.mock.com

Special committee for the maintenance of light and electricity devises.



Solar energy panel of 20KW capacity is installed on roof top of the college. Purchase value is around 20 lakhs.







Solar panel Purchase bill

	Tax Inve	0100	/				(0)
		No		Dated			(8)
P	CIRCLE SOLAR PRIVATE LTD.	Invoice No.		18-For	0-2022	2	
110	ar Plaza Bashir Guni Chowk Beed	022 Delivery Note	9	Mode/T	ferms (of Payment	
TI	N/UIN: 27AAECH2988K1Z1 Name: Maharashtra, Code: 27	Supplier's Re	ef.	Other F	Refere	nce(s)	
		Buyer's Orde	or No	Dated			
ye	Comm College			Deliver	Make	Date	
ee	KSK Alias Kaku Arts, Science & Comm. College	Despatch D	ocument No.	Deliver	ry Note	Date	
at	e Name : Maharashtra, Code : 27	Despatched	through	Destin	ation		
	•	Terms of De	elivery				
						Amount	
1	Description of	HSN/SAC	Quantity	Rate	per	Amount	
0.	Goods and Services	8541	1 005	7,30,711.92	nos	7,30,711.92	
	20.14 Kw 3 Phase on Grid Solar System	8541	11100				
	Installation Charges @ 185	9987			1.31	3,13,162.25 72,027.32	
	CGS	1			lun:	72,027.32	
	SGS					0.19	
	Round O	T .					
	Round O					x 44 97 929 00	
		tal	1 nos			₹ 11,87,929.00 E. & O.&	0
A	То	tal				E. & O.E	0
IA III	mount Chargeable (in words) NR Eleven Lakh Eighty Seven Thousand Nine	tal Hundred T	wenty Nine	Only	te Tax	E. & O.E	0 E
11	mount Chargeable (in words) NR Eleven Lakh Eighty Seven Thousand Nine HSN/SAC Taxa	tal Hundred Tr able Co ue Rate	wenty Nine	Only State Rate 2 6%	Amor 43,84	E. & O.B. Total Tax Amour 42.72 87,685.4	0 E
11	mount Chargeable (in words) NR Eleven Lakh Eighty Seven Thousand Nine HSN/SAC Taxt Val 7,30,7	Hundred Toble Coue Rate 11.1.92 6%.62.25 9%	wenty Nine entral Tax Amount 43,842.72 28,184.60	Only State Rate 6% 9%	43,84 28 18	E. & O.B Total Tax Amour 42.72 87,685.4 84.60 56,369.2	0 E
11	mount Chargeable (in words) NR Eleven Lakh Eighty Seven Thousand Nine HSN/SAC 7,30,7 7,31,3,1 1987	Hundred Trable Coue Rate 11.92 6% 62.25 9%	wenty Nine entral Tax Amount 43,842.72 5 28,184.60 72,027.33	Only State Rate 6% 9% 2	43,84 28,18 72,0 2	E. & O.8 Total Tax Amour 42.72 87,685.4 84.60 56,369.2 27.32 1,44,054.6	0 E
11	mount Chargeable (in words) NR Eleven Lakh Eighty Seven Thousand Nine HSN/SAC 7,30,7 7,31,3,1 1987	Hundred Trable Coue Rate 11.92 6% 62.25 9%	wenty Nine entral Tax Amount 43,842.72 5 28,184.60 72,027.33	Only State Rate 6% 9% 2	43,84 28,18 72,0 2	E. & O.8 Total Tax Amour 42.72 87,685.4 84.60 56,369.2 27.32 1,44,054.6	0 E
11	mount Chargeable (in words) NR Eleven Lakh Eighty Seven Thousand Nine HSN/SAC Taxt Val 7,30,7	Hundred Tobble Concept Rate 11.92 6% 662.25 9% housand Financial Rate Rate Rate Rate Rate Rate Rate Rate	wenty Nine entral Tax Amount 43,842.7; 28,184.6; 72,027.3; ifty Four an	Only Stal Rate 6% 9% 2 d Sixty F	43,84 28,18 72,02	E. & O.8 Total unt Tax Amour 12.72 87,685.4 27,32 1,44,054.6 aise Only	0 E
11	mount Chargeable (in words) NR Eleven Lakh Eighty Seven Thousand Nine HSN/SAC 7,30,7 7,31,3,1 1987	Hundred Tobble Concept Rate 11.92 6% 662.25 9% housand Financial Rate Rate Rate Rate Rate Rate Rate Rate	wenty Nine entral Tax	Only Stat Rate 6% 9% Comparison Stat Stat Stat Stat Stat Stat Stat Sta	Amor 43,84 28,18 72,02 Four p	E. & O.6 Total unt Tax Amour 42.72 87,685.4 56,369.2 27.32 1,44,054.6 aise Only -C/A 5675010100504	0 E
8 9	mount Chargeable (in words) NR Eleven Lakh Eighty Seven Thousand Nine HSN/SAC Taxa Val 1541 7,30,7 3,13,1 1987 Total 10,43, Fax Amount (in words): INR One Lakh Forty Four T	Hundred Toble Council Rate 11.92 6% 62.25 9% 874.17 housand Fi	wenty Nine entral Tax	Only Stat Rate 2 6% 3 9% 2 c d Sixty F sails Union Banks 1 80	Amod 43,84 28,18 72,02 Four p	E. & O.8 Total Tax Amount 12.72 87,685.4 94,60 56,369.2 27.32 1,44,054.6 raise Only -C/A 5675010100504 17 ed & UBIN05567	0 E E 117
8 9	mount Chargeable (in words) NR Eleven Lakh Eighty Seven Thousand Nine HSN/SAC Tax Val 7,30,7 30,7 313,1 Total 10,43, Fax Amount (in words): INR One Lakh Forty Four T	Hundred Tobble Council Rate 11.92 6% 662.25 9% 874.17 housand Fi	wenty Nine entral Tax	Only Stat Rate 2 6% 3 9% 2 c d Sixty F sails Union Banks 1 80	Amod 43,84 28,18 72,02 Four p	E. & O.6 Total unt Tax Amour 42.72 87,685.4 56,369.2 27.32 1,44,054.6 aise Only -C/A 5675010100504	0 E E 117
8 9 7	mount Chargeable (in words) NR Eleven Lakh Eighty Seven Thousand Nine HSN/SAC Tax Val 541 987 Total 10,43, Tax Amount (in words): INR One Lakh Forty Four T Company's PAN Declaration We declare that this invoice shows the actual price of goods described and that all particulars are true and	Hundred Trable Coue Rate 11.92 6% 62.25 9% 874.17 housand Financh & Compan Bank Na A/c No. Branch & Compan Bank Na A/c No. Bra	wenty Nine entral Tax Amount 43,842.72 28,184.60 72,027.33 fifty Four an y's Bank Dete	Only Stat Rate 2 6% 3 9% 2 c d Sixty F sails Union Banks 1 80	Amod 43,84 28,18 72,02 Four p	E. & O.8 Total Tax Amount 12.72 87,685.4 94,60 56,369.2 27.32 1,44,054.6 raise Only -C/A 5675010100504 17 ed & UBIN05567	00 E ntt 444 220 64 417 751 TD.
8 9 7	mount Chargeable (in words) NR Eleven Lakh Eighty Seven Thousand Nine HSN/SAC 7,30,7 3,13,1 1987 Total 10,43, Fax Amount (in words): INR One Lakh Forty Four T	Hundred Trable Coue Rate 11.92 6% 62.25 9% 874.17 housand Financh & Compan Bank Na A/c No. Branch & Compan Bank Na A/c No. Bra	wenty Nine entral Tax Amount 43,842.72 28,184.60 72,027.33 fifty Four an y's Bank Dete	Only Stat Rate 2 6% 3 9% 2 c d Sixty F sails Union Banks 1 80	Amod 43,84 28,18 72,02 Four p	E. & O.8 Total Tax Amount 12.72 87,685.4 34.60 56,369.2 27.32 1,44,054.6 aise Only - CIA 5675010100504 17 ed & UBIN05567 OLAR PRIVATE LT	00 E ntt 444 220 64 417 751 TD.
8 9	mount Chargeable (in words) NR Eleven Lakh Eighty Seven Thousand Nine HSN/SAC Tax Val 541 987 Total 10,43, Tax Amount (in words): INR One Lakh Forty Four T Company's PAN Declaration We declare that this invoice shows the actual price of goods described and that all particulars are true and	Hundred Trable Coue Rate 11.92 6% 62.25 9% 874.17 housand Financh & Compan Bank Na A/c No. Branch & Compan Bank Na A/c No. Bra	wenty Nine entral Tax Amount 43,842.72 28,184.60 72,027.33 fifty Four an y's Bank Dete	Only Stat Rate 2 6% 3 9% 2 c d Sixty F sails Union Banks 1 80	Amod 43,84 28,18 72,02 Four p	E. & O.8 Total Tax Amount 12.72 87,685.4 94.60 56,369.2 27.32 1,44,054.6 raise Only - CIA 5675010100504 17 red & UBIN05567 OLAR PRIVATE LT	00 E ntt 444 220 64 417 751 TD.
8 9	mount Chargeable (in words) NR Eleven Lakh Eighty Seven Thousand Nine HSN/SAC Tax Val 541 987 Total 10,43, Tax Amount (in words): INR One Lakh Forty Four T Company's PAN Declaration We declare that this invoice shows the actual price of goods described and that all particulars are true and	Hundred Trable Coue Rate 11.92 6% 62.25 9% 874.17 housand Financh & Compan Bank Na A/c No. Branch & Compan Bank Na A/c No. Bra	wenty Nine entral Tax Amount 43,842.72 28,184.60 72,027.33 fifty Four an y's Bank Dete	Only Stat Rate 2 6% 3 9% 2 c d Sixty F sails Union Banks 1 80	Amod 43,84 28,18 72,02 Four p	E. & O.8 Total Tax Amount 12.72 87,685.4 94.60 56,369.2 27.32 1,44,054.6 raise Only - CIA 5675010100504 17 red & UBIN05567 OLAR PRIVATE LT	00 E ntt 444 220 64 417 751 TD.
8 9	mount Chargeable (in words) NR Eleven Lakh Eighty Seven Thousand Nine HSN/SAC Tax Val 541 987 Total 10,43, Tax Amount (in words): INR One Lakh Forty Four T Company's PAN Declaration We declare that this invoice shows the actual price of goods described and that all particulars are true and	Hundred Trable Coue Rate 11.92 6% 62.25 9% 874.17 housand Financh & Compan Bank Na A/c No. Branch & Compan Bank Na A/c No. Bra	wenty Nine entral Tax Amount 43,842.72 28,184.60 72,027.33 fifty Four an y's Bank Dete	Only Stat Rate 2 6% 3 9% 2 c d Sixty F sails Union Banks 1 80	Amod 43,84 28,18 72,02 Four p	E. & O.8 Total Tax Amount 12.72 87,685.4 94.60 56,369.2 27.32 1,44,054.6 raise Only - CIA 5675010100504 17 red & UBIN05567 OLAR PRIVATE LT	00 E ntt 444 220 64 417 751 TD.
8 9 7	mount Chargeable (in words) NR Eleven Lakh Eighty Seven Thousand Nine HSN/SAC Tax Val 541 987 Total 10,43, Tax Amount (in words): INR One Lakh Forty Four T Company's PAN Declaration We declare that this invoice shows the actual price of goods described and that all particulars are true and	Hundred Trable Coue Rate 11.92 6% 62.25 9% 874.17 housand Financh & Compan Bank Na A/c No. Branch & Compan Bank Na A/c No. Bra	wenty Nine entral Tax Amount 43,842.72 28,184.60 72,027.33 fifty Four an y's Bank Dete	Only Stat Rate 2 6% 3 9% 2 c d Sixty F sails Union Banks 1 80	Amod 43,84 28,18 72,02 Four p	E. & O.8 Total Tax Amount 12.72 87,685.4 94.60 56,369.2 27.32 1,44,054.6 raise Only - CIA 5675010100504 17 red & UBIN05567 OLAR PRIVATE LT	00 E ntt 444 220 64 417 751 TD.
8 9 7	mount Chargeable (in words) NR Eleven Lakh Eighty Seven Thousand Nine HSN/SAC Tax Val 541 987 Total 10,43, Tax Amount (in words): INR One Lakh Forty Four T Company's PAN Declaration We declare that this invoice shows the actual price of goods described and that all particulars are true and	Hundred Trable Coue Rate 11.92 6% 62.25 9% 874.17 housand Financh & Compan Bank Na A/c No. Branch & Compan Bank Na A/c No. Bra	wenty Nine entral Tax Amount 43,842.72 28,184.60 72,027.33 fifty Four an y's Bank Dete	Only Stat Rate 2 6% 3 9% 2 c d Sixty F sails Union Banks 1 80	Amod 43,84 28,18 72,02 Four p	E. & O.8 Total Tax Amount 12.72 87,685.4 94.60 56,369.2 27.32 1,44,054.6 raise Only - CIA 5675010100504 17 red & UBIN05567 OLAR PRIVATE LT	00 E ntt 444 220 64 417 751 TD.

Bank of Maharashtra

(A Government of India Undertaking)

Mahabank NEFT / RTGS Funds Transfer Application Form Acknowledgement

Date: 05

Received From : Principal marik . S. A/c No.:____

CURRENTA A/c Type : ____

Amount Rs.:___

Charges Rs. : __

11 87929 Total Rs. : _ Amount in Words: Elever laich eighny Sur n truly in miture

Details of NEFT / RTGS on centre & Beneficiary as under :

1. Beneficiary Name: HAUFCTRCLC

2. Bank Name: Union Bonic at I

3. Branch Name Barshi Roccol, Beec 4. Account Type & No. 5675010 0050

5. IFSC No. MBI NOTS677

6. City:

7. Other Information

Mobile No. 9561529191

I Confirm that beneficiary's account No. ..

Mrs. KAPPOTATENKSKSignis, e effected and Ralia Rul College,


R52022031011596459


Please Sign. Overleaf also

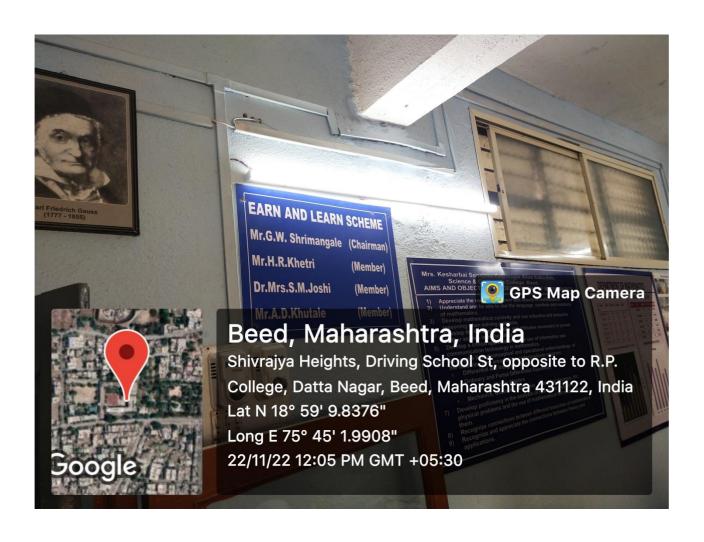
Company's Declaration We declare

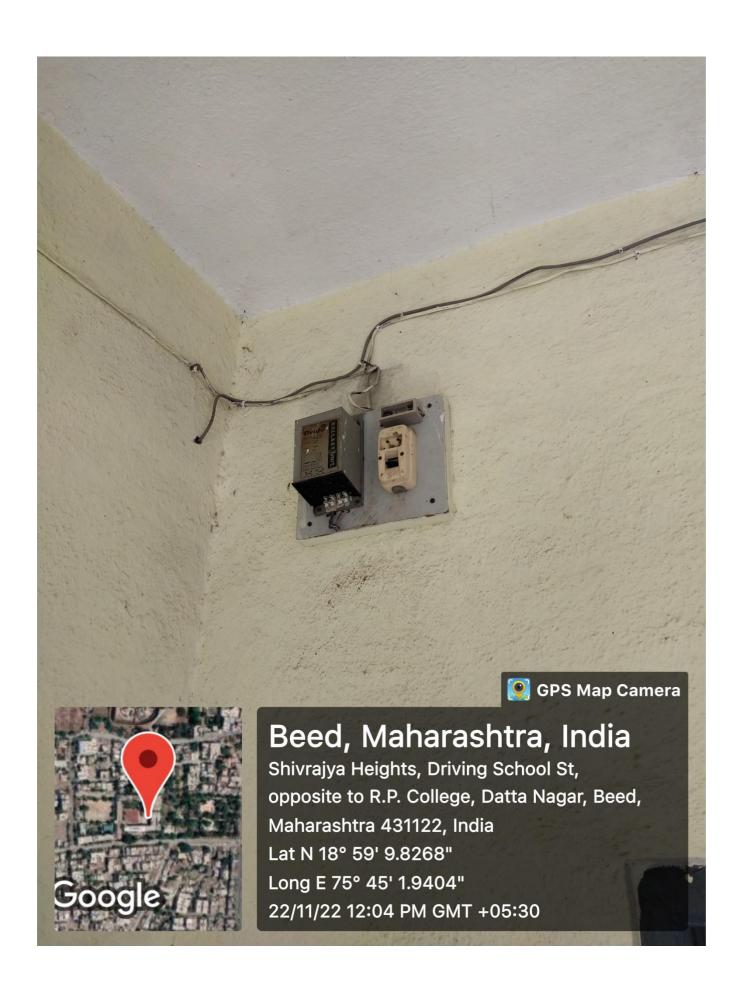
goods desc correct.

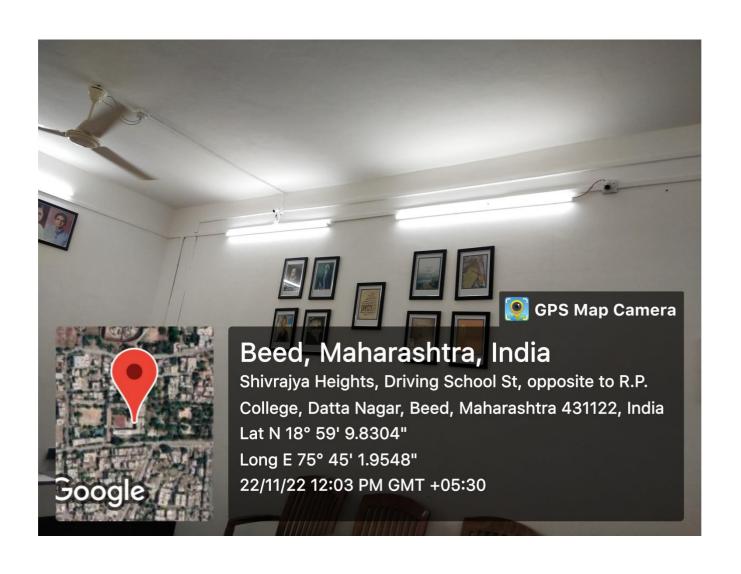
Solar Light Panels in the college campus:

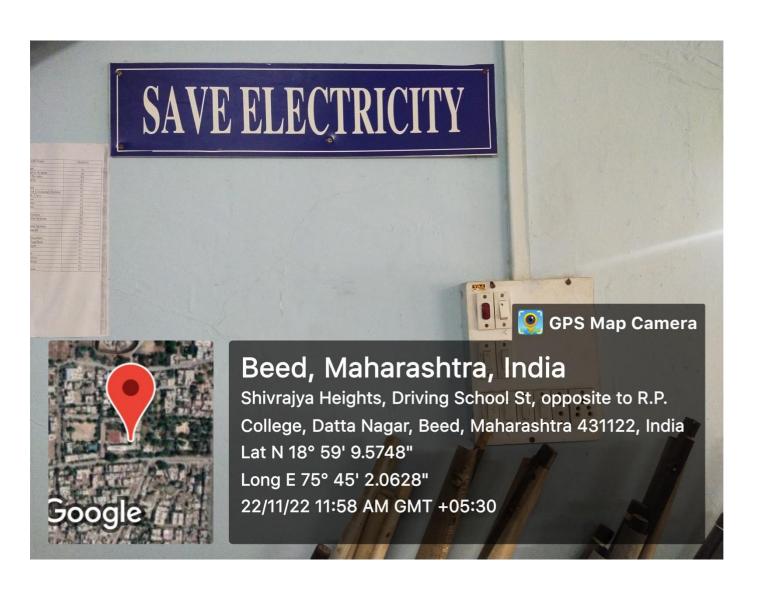





















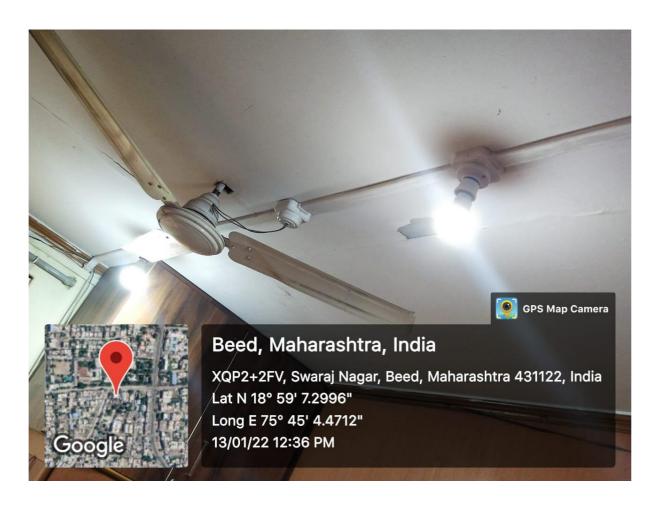
Solar Water Heaters in girls hostel in college premises:

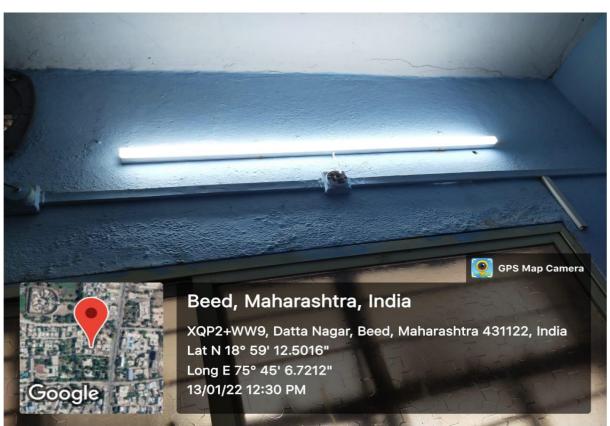


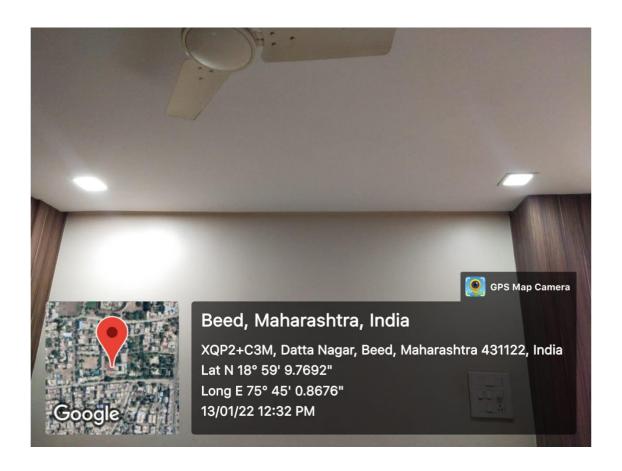


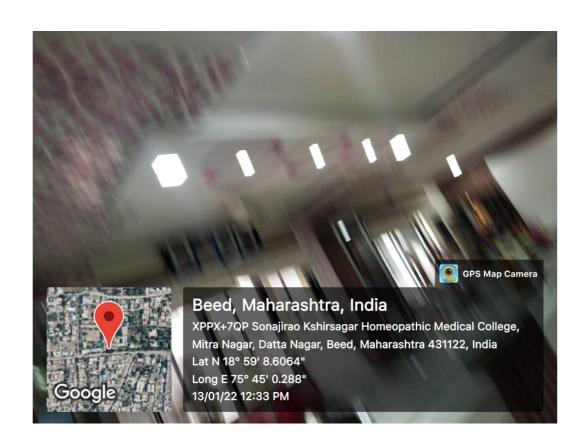
- College has a full fledged plan to save electrical energy.
- Electric Maintanance committee is constituted to look after the the maintanance and minimum use of electricity.
- Save energy boards have been displayed all over the college campus perticularly where there are switch on/off boards.
- Separate main switch off board is installed for every individual section of the college like hostel, library, administration block and various departments.

* All the traditional bulbs have been replaced by LED Bulbs:







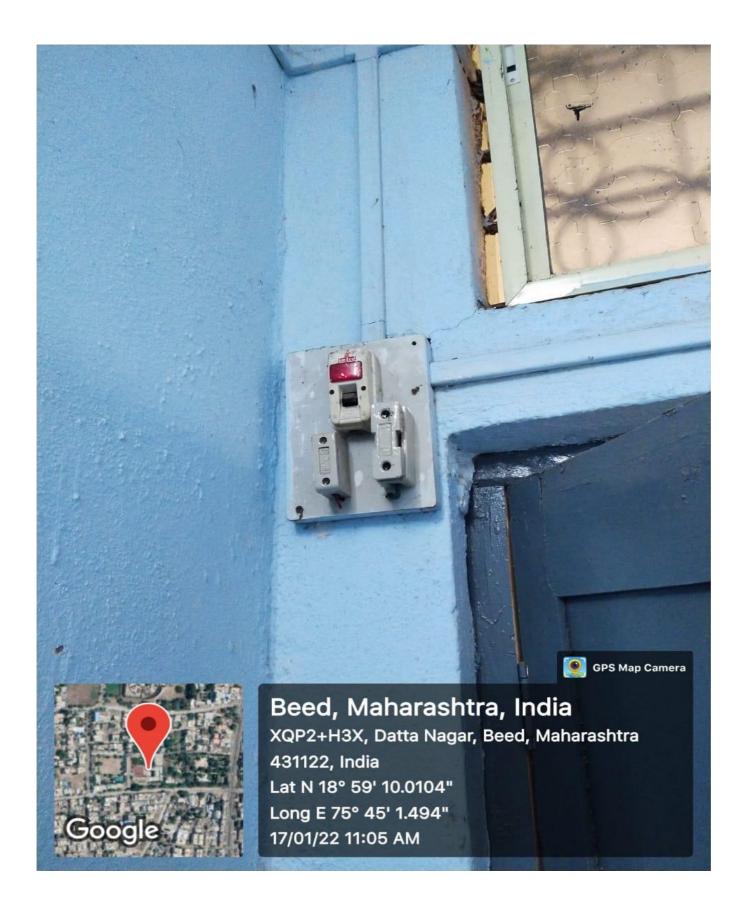







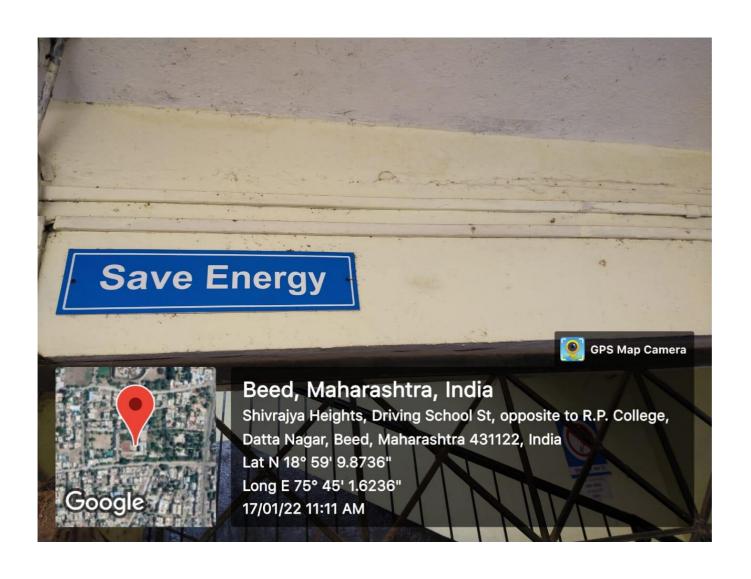


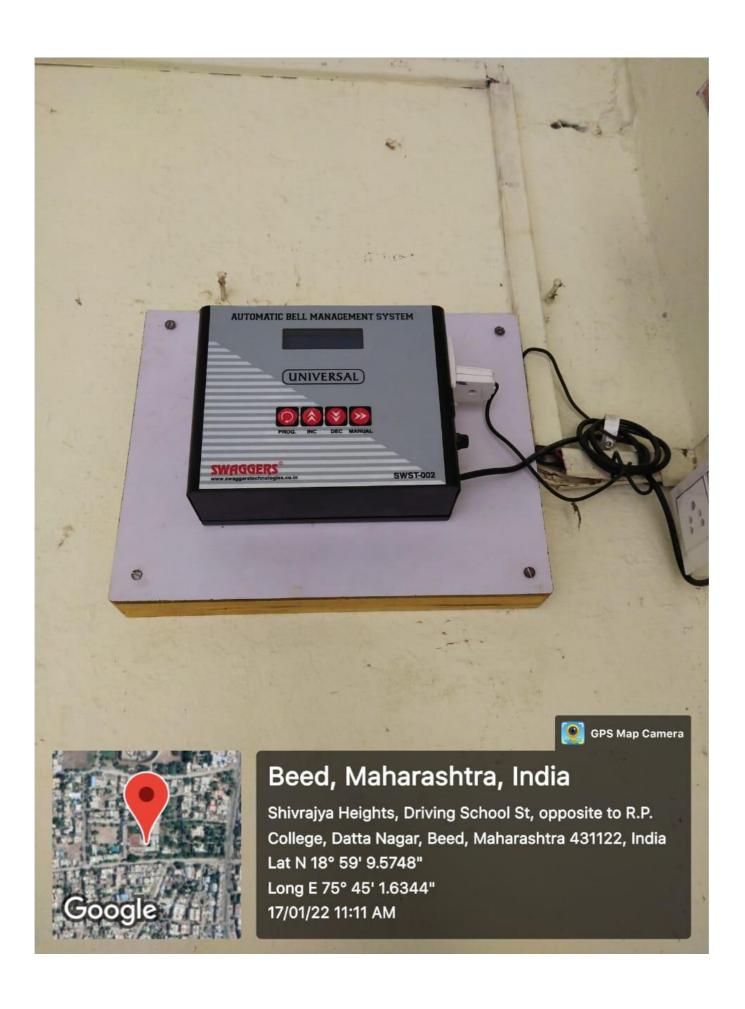
Main switch buttons for various sections to switch off total electricity supply for the section















Navgan Shikshan Sanstha Rajuri (N)

MRS.KESHARBAISONAJIRAOKSHIRSAGARALIAS KAKU ART, SCIENCE & COMMERCE COLLEGE BEED -431122

ENERGY AUDIT
MANUAL 20222023

INDEX

1. Introduction		1.
2. Committee formation		2.
3. Objective		3.
1. To study present level of	Energy Consumption	
2. Analysis of Connected Lo	ad in Campus Other Than	Motive Power
3. Analysis of connected loa	ad of motive power	
4. Identified Energy saving of	opportunity	
5.		
4. Methodology		
1. Study of connected load		
2. Study of Electrical Energy	/ Consumption pattern	
3. Analysis of Connected Lo	oad in Campus Other Thar	າ Motive Power
4. Analysis of connected loa	ad of motive power	
5. Suggestion		
1. To install motion sensor at Pri	incipal Office ,Seminar Hall, S	port Hall
2. Replace Electric pump by Sola	ır pump	
6. Future plan.		
1. All light cover by solar ligh	it next 5 years	
2. Old light consuming replace	ced by light efficient appli	ances
3. Electric pump replaced by	solar pump	

Introduction

Mrs. Kesharbai Sonajirao Kshirsagar Alias Kaku Art, Science & Commerce College Beed in Maharashtra state. This college is affiliated with Dr. Babasaheb Ambedkar Marathwada University Aurangabad. This college is established in 1971 which has been imparting higher education up to UG level in Art, science & Commerce faculty. College campus consists of buildings named as Main Building- A, Library - B, Sport Hall –C, Hostel- E, Canteen-F in which administrative office , various HOD cabins ,staff rooms , classrooms , various laboratory like Physics, chemistry, botany, micro biology as well as Music and Drama departments are functioning with basic motto to impart quality , employment, entrepreneur and Agro oriented higher education to mostly rural as well as marginal urban student. This college also provides gymkhana facility to student undergoing through various type of physical education. There is also beautiful library building Block- D where student studying in various branches have facility to refer books. The college developed garden & teak wood plantation in campus.

Electrical Maintains Committee

1. Shri. Gonde G.D.	Chairman
2. Shri. Vanjare V.S.	Member
3. Dr. Jamdade Deepak	Member
4. Shri. Jadhav A.D.	Member
5. Shri. Gange A.H.	Member

Acknowledgement

Department of Physics Navgan Shikshan Sanstha Rajuri (N)

Mrs. Kesharbai Sonajirao Kshirsagar Alias Kaku Art ,Science & Commerce College Beed is very much thankful to Vice President Dr.D.B. Kshirsagar and Principal Dr.S.V. Kshirsagar for motivating us for energy audit

1. To study present level of Energy Consumption

	T	1				ı	ı	1	1			1	1	ı			
Hal		CFL/		LED	LED		Inver	Comput	Print		A.	Xer					
l No.	Department	Panal	Tube	Tube	Bulb	Fan	ter	er	er	Freez	С	ox	Focus	Exort	Oven	T.V.	Pump
0	Principal Office	52	4	3		12				1	3					1	
1	Office	2	2		9	6		9	8								
2	Vice Principal	1	3		1	2	3	1						1			
3	Chemistry		1		5	3				1							
4	Chemistry Lab			15	5	7								8			
5	Exam Section		1	3	1	1								1			
6	Inward, outward		1		3	1	1	1	1								
7	Economics Dept				3	2	1	1									
8	Physics Lab		4		1	1											
9	Zoology lab		1	1	2	2											
10	Zoology Dept		2			1		1	1	1							
11	Zoology lab		1	3	3	1									2		
12	Zoology lab		3			1											
13	Physics Lab		3		1	1											
14	Physics Dept.		4		2	2		1	1					1			
15	IQAC		4		3	4	1	1	1					1			
16	Xerox Centre		1	1		1						2					
17	Seminar Hall		8		1	5	1										
18	Reader scribe		2		2	1											
19	Health care		1		2	1											
20	MCVC		1	2		2		2									
21	Computer		4		2	4	1	19	1								
22	Theory Hall		3			1											
23	commerce		1	1		2											
24	commerce Dept		2	3		2	1	10	1								
25	Home sci.		4			2		1									
26	Home sci.		4	2		2		1	1								
27	Microbiology lab		5	1		2									1		
28	Microbiology lab		1	3		2	1	2	1								
29	Botany Dept.		1			2											
30	Botany Lab.	2		5		5		1	1	1							
31	Botany Lab.		4	2		2				1							
32	Microbiology			2	4	2							1		1		
32				_		_		25							•		<u> </u>

	lab													
	14.0													
33	English Dept.	1	4			3	1	18		1				
34	Geography	1	1			3								
36	Geography Dept.		2	3		3	1							
37	Mathematics		3		1	2		1	1					
38	Physical Dept.	2	2			1		1						
39	Music Dept.		1	6		3		1	1					
40	Music Dept.													
41	Theory Hall			3										
42	Theory Hall			4		2								
43	Political Science		1	1		1		1						
44	Sociology		1	1	2	1		1						
45	History		1	1	2	1		1						
46	Urdu			2		1		1						
47	Marathi			2		1		1						
48	Hindi			2		1		1						
49	Theory Hall			2		1		1						
50	Theory Hall			2		1								
51	Theory Hall		2			1								
52	Vocational		2	2		2								
53	Theory Hall													
54	Theory Hall		1	3	4	1		1	1					
55	Theory Hall		1	3		1								

56	Theory Hall		2	1		1											
57	Theory Hall		1	2		1											
58	Theory Hall		3	1		1											
59	Theory Hall			3		1											
60	Theory Hall		1	2		1											
61	Theory Hall		2	1		1											
61	Theory Hall		2	1		1											
	Hostel			8	150	60	1										
	Sport Hall				20	12		1	1								1
	Record Room	2	6			3											
	YCMU		1		2	2	1	2	1								
	Canteen				10	5											
	Porch												8				2
	Total	17	32	103	251	221	15	113	23	6	3	2	8	12	4	2	3

2. Electrical Devices Wise Load								
Electrical Devices	Total No.	Watt	Total Watt					
LED PANAL	52	12	624					
CFL	17	15	255					
LED Bulb	251	9	2259					
Fluorescent TUBE	132	40	5280					
LED TUBE	103	20	2060					
FAN	221	90	19890					
COMPUTER	113	60	6780					
PRINTER	23	250	5750					
A.C.	3	1440	4320					
INVERTER	15	325	4875					
Exhaust FAN	12	45	540					
FREEZ	6	100	600					
OVEN	4	1860	7440					

T.V.	2	110	220
FOCUS	8	100	800
XEROX	2	1250	2500
		Total	64193

PUMP 5HP	1	746	3750
MOTOR2HP	1	746	1492
MOTOR 1 HP	1	746	746
		Total	5988
		Total Watt	70181
		Total KWH	70.181

Total Load =70KWH

STUDY OF ELECTRICAL ENERGY CONSUMPTION

Electrical Bill Analysis- 2020-2021

There is Five number of various type of electricity connection being power supplied by MSEDCL. Monthly electricity bill is served by MSEDCL against electricity used & is paid by college

A cost of power is worked out by summing up total KWH of all connections & their amount over the year 2021-2022. By dividing total amount by total KWH works out average cost of power per KWH.

Month											
			Conne	ection No	& Tariff	category					
		T con. No- 76010168766			LT con. 5760100		LT con. N 57601746		LT con. No- 576017460268		
	Tariff- LT VII B	Load KVA-1	Tariff- LT II COMM	Load KVA- 1.43	Tariff- LTVII B I	Load KVA-3	Tariff- Load LT VII B KVA-1		Tariff- LT VII B	Load KVA-1	
	KWH	Bill amount Rs	KWH	Bill amount Rs	KWH	Bill amount	KWH	Bill amount	KWH	Bill amount Rs	
						Rs		Rs			
June-22	267	4050	386	6990	602	4780	163	2250	271	3000	
July	267	2460	179	2390	522	4200	45	790	292	2650	
Aug	267	2460	533	6080	677	5330	55	870	334	2960	
Sep	808	500	366	4360	906	6970	103	1220	375	3270	
Oct	202	1960	0	-3590	1099	15420	30	660	311	2750	
Nov	202	1970	0	-3180	1897	14130	63	270	340	3010	
Dec	202	1980	366	1180	1971	14670	63	920	340	3010	
Jan-23	202	1970	366	4360	0	0	63	20	340	3010	
Total	2417	17350	18590	18590	7674	65500	585	7000	2603	23660	

132100/ 15475=8.534

Average cost of power per KWH works out to be Rs- 8.54/KWH

Analysis of Connected Load in Campus Other Than Motive Power:

As Viewed from below table, it understands that lighting & fan load has dominance in total load mix & shares more electrical consumption. This load has most potential to identify energy saving opportunity.

Туре	No	Total KW	% Load
Lighting Load	557	11.498	17.91
Fan Load	233	20.430	31.82
Computer Load	113	6.780	10.56
AC & Freeze	9	4.920	7.66
Inverter	15	4.75	7.39
Printer & Xerox	25	8.250	12.85
Oven	4	7.440	11.58
Total	956	64.068	99.77

Analysis of connected load of motive power

PUMP 5HP	1	746	3750
MOTOR2HP	1	746	1492
MOTOR 1 HP	1	746	746
		Total	5988

Total power consumed for motive power =5.988 KWH

Identified Energy Saving opportunity

A) Energy Saving Opportunity Details – There is major load of lighting & fan in college campus. Hence it is focused for identification of energy saving opportunity. Energy saving & conservation opportunities are identified which are mentioned below with cost benefit analysis based on revised average cost of power. Lowest pay back option shall be implemented on priority.

Existing equipment details				Proposed replacement			Saving in		Capital	Pay	
				with						investment	back
										in Rs	period
											in
											years
Equipment	No	Watt	Total	Equipme	No	Watt	Total	KWH	cost Rs		
		per	Watts	nt		per	Watts	per			
		No				No		year			
Fluorescent	132	40	5280	LED	132	20	2640	4752	38016	39600	1
TUBE				Tube							
CFL	17	15	255	LED	17	9	153	183.6	1468.8	2550	1.5
				Bulb							
Ceiling FAN	221	90	19890	Atom	221	28	6188	24663	197304	66300	3
				berg							
				ceiling							
				fans							
Total	370	145	25425		370	57	8981	29598.6	236788.8	108450	5.5

Energy Savings from Motion Sensor Proposal

To install motion sensor at Principal Office ,Seminar Hall, Sport Hall

Energy saving			
Total Lighting & Fan load of Principal Office ,Seminar Hall, Sport Hall kW)	2.000		
Existing operating Hours per day			
Assumed operating hours After installing motion Sensor per day	3		
Total annual Existing Energy Consumption in kWh/ Annum for 300 working days	2400		
Total annual Proposed Energy Consumption in kWh/ Annum for 300 working days	1800		
Total annual Existing Energy Consumption in Rs for 300 working days and taking (9.0 Rs /kWh)	21600		
Total annual Proposed Energy Consumption in Rs for 300 working days and taking (9.0 Rs /kWh)	16200		
Total annual energy Saving by using motion sensor in kWh	600		
Total annual energy Saving by using motion sensor in Rs	5400		
Total Amount of investment for 1 no. of Motion Sensor in Rs. (Rs 1000)	3000		
Payback Period in months only	7		
Estimated Life of proposed system in year	3		

The information mentioned above is true and hence certified.

Internal Quality Assurance Cell Mrs. K.S.K. College, Beed, (M.S.) Beed 431122

N.S.S.R.(N.) Mrs.Kesharbai Sonajirao Kshirsagar Alias Kaku Arts, Science and Commerce College, Beed.